

Q3 2022

Peter Bardenfleth-Hansen **CEO** Kurt Østrem **CFO**

Update from the CEO

Peter Bardenfleth-Hansen





Q3 highlights



Strong revenue growth of 73% to 226 MNOK and 58% increase in order intake to 233 MNOK compared to Q3 2021



Continued international expansion including opening of subsidiary in the Netherlands. Export share increased to 70% vs 56% in Q3 2021



Gross margin 38.8% and EBITDA of 14.9 MNOK



Electrification continues to be a predictable megatrend with increasing EV adoption in all markets, however vehicle sales weakened in some countries as macroeconomic outlook worsened



Launched software prototype with Plug&Charge functionality for seamless charging (without credit card/app) and future-proof vehicle-to-grid (V2G) capability



Successful Sanmina test production and ramp-up of production at Westcontrol, combined with components sourced to deliver significant growth



Key financial figures Q3 2022

MNOK/%	Q3'22	Q3'21	YTD'22	YTD'21
Revenue	226.1	131.0	509.9	296.2
Export share	70%	56%	69%	47%
Gross margin	38.8%	44.8%	41.6%	39.2%
Opex	72.8	41.5	185.7	85.8
EBITDA	14.9	17.2	26.6	30.2
EBITDA margin	6.6%	13.1%	5.2%	10.2%
Liquidity	264.7 ¹	248.7	264.7	248.7

Zaptec

Quarterly revenue and order intake (MNOK)



Increasing addressable market

Electric vehicle market shares are rising, driven by key trends:



Governments seek and incentivise emission reductions



Automakers transition to electric to remain relevant



Customers demand environmentally friendly solutions



Favourable development in total cost of ownership compared to internal combustion engine vehicles

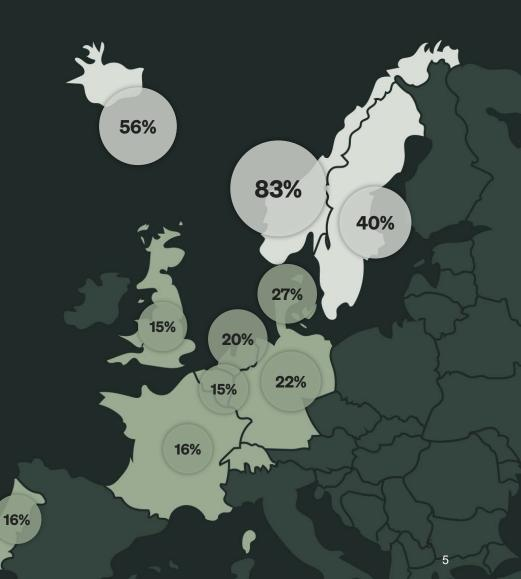


Zaptec

Increased availability of charging infrastructure

Electric vehicle market shares

Battery Electric Vehicle (BEV) and Plug-in Hybrid Electric Vehicle (PHEV) share of total new vehicle sales 2021



Despite slowdown in vehicle sales, electric vehicle adoption countinues across Europe



Over the first three quarters of 2022, the EU new vehicle sales dropped 9.9%



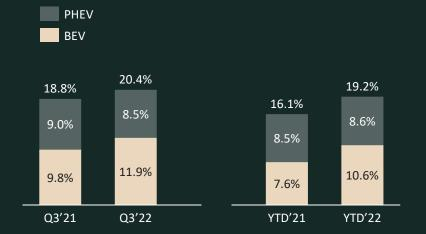
However, the EV adoption continues with EV market share increasing 1.6%-points from 18.8% in Q3'21 to 20.4% in Q3'22



The YTD'22 EV market share of 19.2% represents a 3.1%-points increase from 16.1% YTD'21

EV market share in EU is increasing over time

Battery Electric Vehicle (BEV) and Plug-in Hybrid Electric Vehicle (PHEV) share of total new vehicle sales in the European Union



Source: European Automobile Manufacturers' Association (ACEA)



New EV sales in Zaptec's core areas

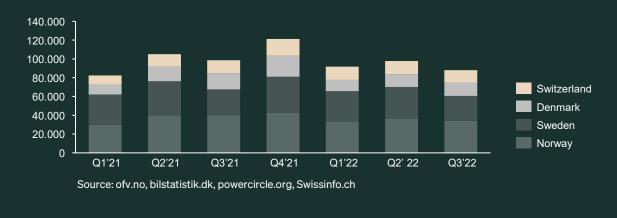
EV sales in Zaptec's largest **current markets**: Norway, Sweden, Denmark and Switzerland

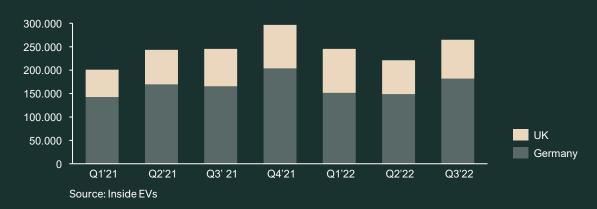
- 5% decrease YTD 2022 vs YTD 2021
- 17% decrease in Q3 2022 vs Q3 2021
- 16% decrease in in Q3 2022 vs Q2 2022

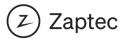
EV sales in new key markets **going forward**: Germany and UK

- 6% increase YTD 2022 vs YTD 2021
- 8% increase in Q3 2022 vs Q3 2021
- 20% increase in in Q3 2022 vs Q2 2022









Fast-paced international growth



Subsidiaries established where EV adoption is increasing; Sweden, Denmark, UK, Germany, Switzerland, France, Benelux

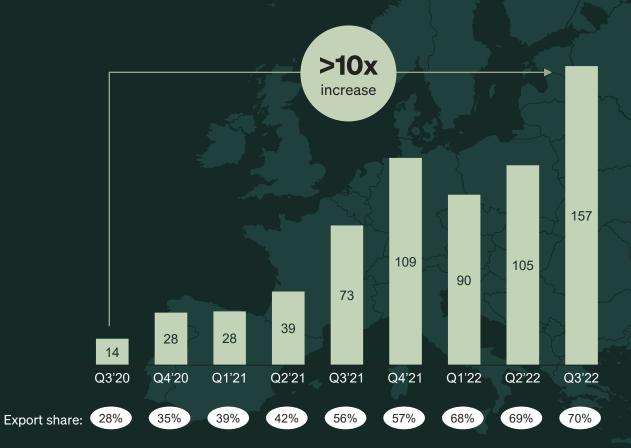


Distributors in place across Western Europe; new subsidiaries to follow in additional countries



US entry strategy being finalized







Agreements signed in Q3

Several new partners and customer agreements were signed in Q3, many of which chose Zaptec due to its superior safety and high-quality offerings:



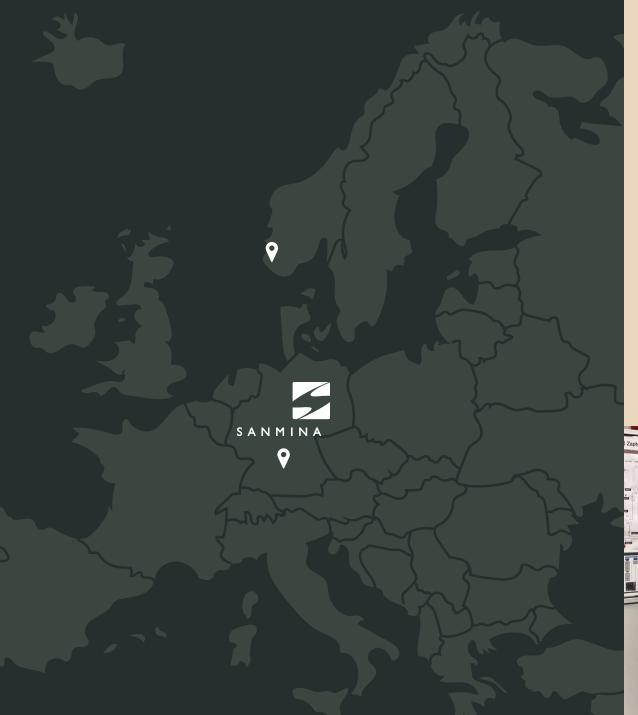


The New Zaptec Pro software prototype enables seamless EV charging

In Q3, we invested NOK 5 million in software company Switch EV and launched a new software prototype making Zaptec one of the first EV charging manufacturers to provide complete endto-end implementation and compatibility of Plug&Charge functionality with ISO 15118 for AC charging.







Additional production partner in Germany

To support growth and reduce the risk associated with capacity and the component market, Zaptec's second production partner Sanmina Corporation started the production lines during Q3.



Product market compliance and material contracts in UK



Large addressable market; 68 mill population, increasing EV adoption and high EV readiness¹




Zaptec Pro and Zaptec Go are now compliant with UK EV charging regulatory requirements and Zaptec Park payment solution is launched in UK.



Zaptec has built a strong UK organization with 16 FTEs in place



Several significant contracts signed for both Zaptec Pro and Zaptec Go deliveries





Recurring revenue potential from payment services and Switch EV strategic partnership

Zaptec Park ^{Powered by} MÖNTA

Successful launch of **Zaptec Park** payment service in Sweden in June

Soft launched in Denmark and UK in Q3

Preparing for launch in other countries



Over 16000 charge points with **Charge365** payment service installed to date in Norway

800 new installations of Zaptec Pro with Charge365 subscription added in Q3



Switch EV partnership highlights Zaptec as AC charging frontrunner to explore full scope of ISO 15118

Unlocking Plug&Charge and future bi-directional charging possibilities

Potential for attractive recurring revenue via Switch EV sales channels



Investment highlights



Increasing addressable market, driven by strong electrification trends



Technology leading, award-winning Electric Vehicle charging systems¹



Unique user-friendly power balancing hardware and software



Superior safety features and high-quality products certified at the highest level²



Strong growth and ramp-up for full-scale European expansion; UK products in compliance with local regulations, Germany and France to follow.



Component sourcing in place and Sanmina production ramp-up on track



 ¹ Examples: Zaptec Go awarded best home charger by Norwegian Automobile Association (NAF) April 2022 and winner of Red Dot Design Award 2022
² Examples: 5-year warranty with extension options vs. 3-year industry standard, TÜV SÜD testing of Zaptec Pro and Zaptec Go

Q&A

Disclaimer – forward looking statements

Cautionary Statement Regarding Forward-Looking Statements

In addition to historical information, this presentation contains statements relating to our future business and/or results. These statements include certain projections and business trends that are "forward-looking." All statements, other than statements of historical fact, are statements that could be deemed forward-looking statements, including statements preceded by, followed by or that include the words "estimate," pro forma numbers, "plan," project," "forecast," "intend," "expect," "predict," "anticipate," "believe," "think," "view," "seek," "target," "goal", "outlook" or similar expressions; any projections of earnings, revenues, expenses, synergies, margins or other financial items; any statements of the plans, strategies and objectives of management for future operations, including integration and any potential restructuring plans; any statements concerning proposed new products, services, developments or industry rankings; any statements regarding future economic conditions or performance; any statements of belief; and any statements of assumptions underlying any of the foregoing.

Forward-looking statements do not guarantee future performance and invo our most recent annual report for the Year ending December 31, 2020. The events or otherwise. The forward-looking statements in this report are base data available from Fourth parties. Although we believe that these assump we will achieve or accomplish these expectations, beliefs or projections d uncertainties. Actual results may differ materially from projected results/pro forma results as a result of certain risks and uncertainties. Further information about these risks and uncertainties are set forth in looking statements are made only as of the date of this press release. We do not undertake any obligation to update or revise the forward-looking statements, whether as a result of new information, future ous assumptions, many of which are based, in turn, upon further assumptions, including without limitation, management's examination of historical operating trends, data contained in our records and other easonable when made, because these assumptions are inherently subject to significant uncertainties and contingencies, which are impossible to predict and are beyond our control, we cannot assure you that